


# HELIO™ M30-P1/K4 SECURITY BOLLARD, SERIES 900

PRODUCT DATA





#### PRODUCT DATA

**Helio M30-P1/K4 Security Bollards, Series 900** offer robust protection for public spaces of all kinds. Simply elegant in stainless steel, fixtures 9.25" in diameter have an embedded security core and are available in illuminated and non-illuminated designs. Illuminated bollards feature a frosted acrylic lens, 180° or 360° light distribution, and Cree® LEDs in 3000K warm white and 4000K neutral white. Helio Bollards with 3000K LEDs are approved by the International DarkSky Association to minimize light pollution. For expanded performance, the Helio Family also includes security bollards in other sizes and security ratings, all in illuminated and non-illuminated designs.

#### MATERIAL & CONSTRUCTION DETAILS

CONFIGURATIONS	LED LAMPS & DRIVER	INSTALLATION
<ul> <li>Series 900 Helio Bollards are 40" high x 9.25" diameter.</li> <li>Illuminated security bollards are available with 180° and 360° light distribution options.</li> <li>Non-illuminated Series 900 Helio Security Bollards are available.</li> <li>Series 900 Helio Bollards without security cores are also available in illuminated or non-illuminated versions.</li> </ul>	<ul> <li>Custom LED light engine with Cree® LEDs.</li> <li>3000K warm white and 4000K neutral white color temperatures.</li> <li>Less than 5% upward lumen output.</li> <li>LED driver input voltage is 120-277VAC, -30°C minimum starting temperature.</li> <li>Driver has reverse-phase, forward-phase, and 0-10V dimming capabilities.</li> <li>LED driver certifications include: IP64 enclosure and Class 2 rated output (UL8750).</li> </ul>	<ul> <li>Security bollards have embedded security cores and can use either of two mounting styles: deep set or shallow mount.</li> <li>Non-security bollards are surface mounted with J-bolts.</li> <li>Installation of a surge protector as part of each unit's wiring is recommended.</li> <li>Stainless steel mounting hardware sold separately. Templates are available upon request.</li> <li>See pages 2-4 for more information.</li> <li>Refer to installation instructions and foundation details for security rating requirements.</li> </ul>
MATERIALS & FINISHES		MAINTENANCE
<ul> <li>Illuminated bollards have a tubular stainless steel column, fr</li> <li>Non-Illuminated bollards are tubular stainless steel with wel</li> <li>Stainless steel is standard with a Satin finish and Ceramiloc</li> <li>For optional powdercoat colors see the Forms+Surfaces Poupcharge.</li> </ul>	Metal surfaces can be cleaned as needed using a soft cloth or brush with warm water and a mild detergent. Avoid abrasive cleaners.	

# CERAMILOC TREATMENT

Ceramiloc is an invisible surface treatment that offers significantly enhanced protection from weather and graffiti and increases the maintenance ease of stainless steel. Ceramiloc combines ceramic durability with an unparalleled ability to lock out water spots, fingerprints, graffiti and more. Patented technology bonds nano-silica particles to the surface of the stainless steel. The treatment minimally alters the surface appearance of the stainless and offers numerous benefits:

- Easily Cleaned: The Ceramiloc treatment creates a surface that simultaneously resists fingerprints and is easy to clean. Water spots, grease marks and more can be quickly wiped away. It also creates an "anti-graffiti" surface even permanent marker is easily removed with a clean microfiber towel and water.
- Durable: Ceramiloc-treated materials are abrasion- and scratch-resistant. The treatment is permanent, UV stable, and will not degrade or discolor over time.
- Environmentally Sound: The Ceramiloc treatment is a no-VOC, water-based process. Because Ceramiloc surfaces are so easily maintained, cleaning solutions and maintenance are kept to a minimum.

#### LIGHT ENGINE DESCRIPTION

LED ENGINE	LIGHT DISTRIBUTION	DESCRIPTION	LUMINAIRE LUMENS*	B.U.G. RATING	STARTING TEMPERATURE °C
3000K LED	360°	40W LED driver	604	B0-U1-G0	-30
4000K LED	360°	40W LED driver	604	B0-U1-G0	-30
3000K LED	180°	20W LED driver	224	B0-U1-G0	-30
4000K LED	180°	20W LED driver	224	B0-U1-G0	-30

\*Luminaire lumens represent the absolute photometry for the luminaire, and indicates the lumens out of the entire fixture.

#### NOTE: Polar candela and isofootcandle plots can be found on the Helio M30-P1/K4 Security Bollard, Series 900 product page on our website.

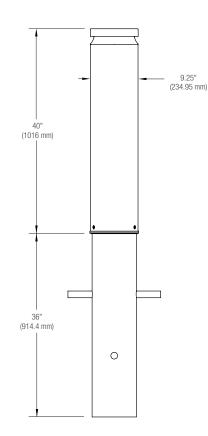
#### T 800.451.0410 | www.forms-surfaces.com

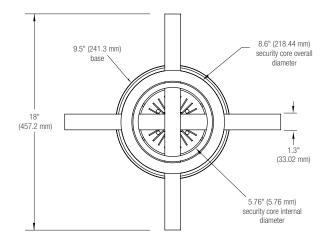
#### **FORMS+**SURFACES<sup>®</sup>

© 2023 Forms+Surfaces® | All dimensions are nominal. Specifications and pricing subject to change without notice. For the most current version of this document, please refer to our website at www.forms-surfaces.com.

#### DEEP SET EMBEDDED M30-P1/K4 SECURITY CORE

# ILLUMINATED BOLLARD



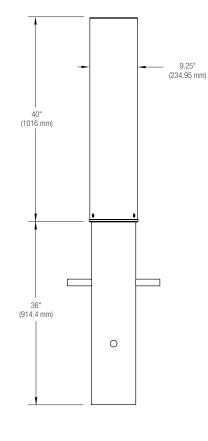


### T 800.451.0410 | www.forms-surfaces.com

FORMS+SURFACES®

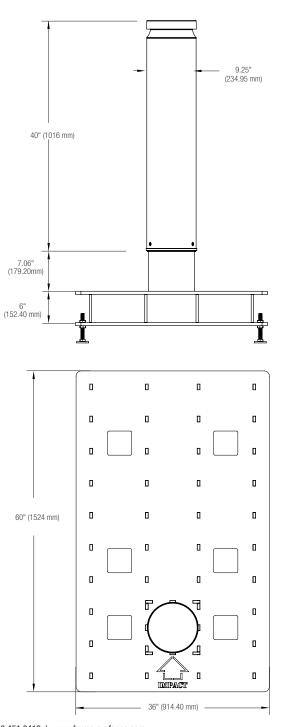
© 2023 Forms+Surfaces® | All dimensions are nominal. Specifications and pricing subject to change without notice. For the most current version of this document, please refer to our website at www.forms-surfaces.com.

# PRODUCT DATA



NON-ILLUMINATED BOLLARD

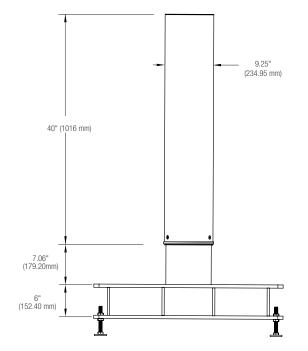
#### SHALLOW MOUNT EMBEDDED M30-P1/K4 SECURITY CORE



#### ILLUMINATED BOLLARD

#### T 800.451.0410 | www.forms-surfaces.com

© 2023 Forms+Surfaces® | All dimensions are nominal. Specifications and pricing subject to change without notice. For the most current version of this document, please refer to our website at www.forms-surfaces.com.



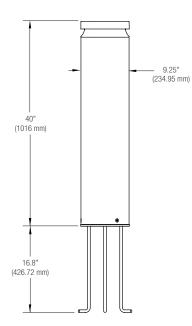
#### NON-ILLUMINATED BOLLARD

PRODUCT DATA

FORMS+SURFACES®

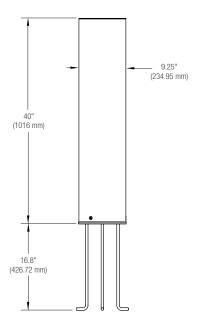
# SURFACE MOUNT WITH J-BOLTS (NON-SECURITY)

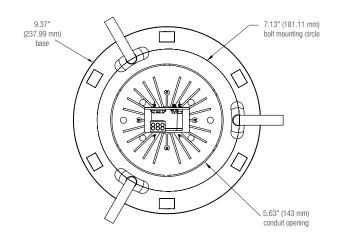
#### ILLUMINATED BOLLARD



#### NON-ILLUMINATED BOLLARD

PRODUCT DATA





#### T 800.451.0410 | www.forms-surfaces.com

# FORMS+SURFACES®

© 2023 Forms+Surfaces® | All dimensions are nominal. Specifications and pricing subject to change without notice. For the most current version of this document, please refer to our website at www.forms-surfaces.com.

#### M30-P1/K4 SECURITY CORE


Site security is a major concern in today's unpredictable world. Public and private buildings, government facilities, campuses and public parks are all susceptible

to accidental, as well as deliberate, vehicle infringement. Design professionals, city planners, facilities managers and engineers must now be increasingly sensitive to the safety and security requirements of public and private spaces. Security bollards placed at ingress points are an excellent way to quard against vehicle infringement while allowing pedestrian access.

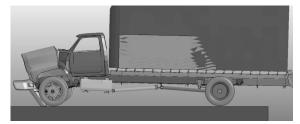
Most security bollards have taken the form of generic pipes and cylinders that offered little in the way of design or lighting functionality. Forms+Surfaces' Helio M30-P1/K4 Security Bollards bring a pre-engineered and fully-tested security core to our Helio line to offer a beautiful and efficient lighting bollard that also meets the stringent high-impact crash requirements normally attained only with unattractive pipe barriers.

Forms+Surfaces' security bollards have been tested using a Finite Element Analysis (FEA) by a professional engineering consultant. FEA is a software-based tool commonly used in the automotive industry and used extensively for crash test simulations. All of our bollards with the security solution option were tested and passed a very demanding set of impact criteria. Tests were performed using a bollard set in permanent concrete footings and struck by a vehicle at a 90-degree impact. The impact simulation found the bollards to be successful in stopping a 15,000 lb. vehicle traveling at a minimum test velocity of 30 mph in less than 3.3 feet (1 meter).

Please contact us to discuss design and installation considerations for Helio bollards with security cores.



Crash scenario with 15,000 lb pickup truck approaching embedded bollard system at 30 mph



Full-scale crash immediately after impact

#### CERTIFICATION

• ETL and C-ETL listed for wet locations.

Helio Bollard 3000K is International DarkSky Approved



#### ENVIRONMENTAL CONSIDERATIONS

- Please refer to the Helio M30/K4 Security Bollard, Series 900 Environmental Data Sheets for detailed environmental impact information.
- Metal components have a long life cycle and are 100% recyclable.
- Standard powdercoat finishes are no-VOC; non-standard powdercoat finishes are no- or low-VOC, depending on color.
- · Low maintenance.

#### T 800.451.0410 | www.forms-surfaces.com

# FORMS+SURFACES

© 2023 Forms+Surfaces® | All dimensions are nominal. Specifications and pricing subject to change without notice. For the most current version of this document, please refer to our website at www.forms-surfaces.com

PRODUCT DATA



#### MODEL NUMBERS AND DESCRIPTIONS

MODEL	DESCRIPTION
LBHLO-903-SEC	Helio M30/K4 Security Bollard, Series 900, illuminated
LBHLO-903-NSEC	Helio M30/K4 Security Bollard, Series 900, non-illuminated
LBHLO-903	Helio Bollard, Series 900, illuminated (non-security)
LBHLO-903-N	Helio Bollard, Series 900, non-illuminated (non-security)

#### PRODUCT OPTIONS

The following options are available for an upcharge

Add powdercoat color from Forms+Surfaces Powdercoat Chart	Custom RAL powdercoat color
Add stainless steel mounting hardware	

LEAD TIME: 6 to 8 weeks. Shorter lead times may be available upon request. Please contact us to discuss your specific timing requirements.

**PRICING:** Please contact us at **800.451.0410** or **sales@forms-surfaces.com**. At Forms+Surfaces, we design, manufacture and sell our products directly to you. Our sales team is available to assist you with questions about our products, requests for quotes, and orders. Territory Managers are located worldwide to assist with the front-end specification and quoting process, and our in-house Project Sales Coordinators follow your project through from the time you place an order to shipment.

**TO ORDER SPECIFY:** Quantity, model, finish, LED color temperature, light distribution, and mounting. Quote/Order Forms are available on our website to lead you through the specification process in a simple checkbox format.

# FORMS+SURFACES®

© 2023 Forms+Surfaces® | All dimensions are nominal. Specifications and pricing subject to change without notice. For the most current version of this document, please refer to our website at www.forms-surfaces.com.