PROJECT NAME:	DATE:
JOB LOCATION:	COMPANY:
SPECIFIER:	

#### PLEASE USE ADOBE READER OR ADOBE ACROBAT TO FILL OUT AND SAVE FORM. USING OTHER PROGRAMS COULD RESULT IN UNSAVED DATA.

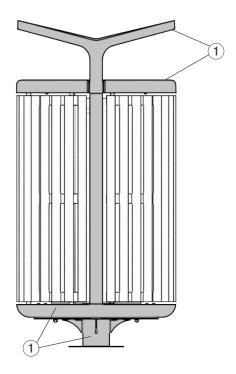
		MODEL	
QUANTITY	MODEL		
	SLTNO-130C SLTNO-130S SLTNO-215C SLTNO-215S	Tonyo Receptacle, 30-gallon, single-stream, FSC® 100% Cumaru hardwood body/door Tonyo Receptacle, 30-gallon, single-stream, powdercoated stainless steel body/door Tonyo Receptacle, 30-gallon, split-stream, FSC® 100% Cumaru hardwood body/door Tonyo Receptacle, 30-gallon, split-stream, powdercoated stainless steel body/door	

1.00 2.001.00 00

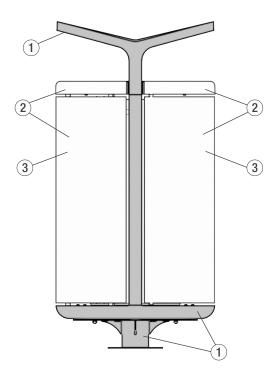
#### POWDERCOAT OPTIONS

Powdercoat options vary per configuration. See below for visual representation, and choose corresponding colors on Page 2. Note that 1 and 2 can be the same color, or two different colors for a color-blocking effect. Note: Due to the inherent nature of metal castings, gloss powdercoats are not offered for cast components. Perforations 3 are optional for stainless steel body/door models and can also be selected on page 2.

### TONYO RECEPTACLE, 30-GALLON, FSC® 100% CUMARU HARDWOOD BODY/DOOR, SURFACE-MOUNTED



### TONYO RECEPTACLE, 30-GALLON, STAINLESS STEEL BODY/DOOR, SURFACE-MOUNTED



Powdercoat Color Options
Please select one option below and write in specified color.
1 Lid, Sidebars and Base
☐ Standard Texture from F+S Powdercoat Color Chart
Custom RAL Powdercoat Color (subject to upcharge)
2 Stainless Steel Body/Door (when specified)
Standard Texture from F+S Powdercoat Color Chart
Custom RAL Powdercoat Color (subject to upcharge)
(3) Stainless Steel Body/Door Perforation Pattern Options
Please select one option below.
□ No perforation
☐ Notch perforation
☐ Plait perforation
☐ Terra perforation
☐ Warp perforation

## QUOTE/ORDER FORM **INSTRUCTIONAL GRAPHICS** Instructional graphics are optional. Options vary per receptacle configuration and generally consist of multiple graphic elements that incorporate color, waste stream symbols and/or text that indicate the use for each opening. **Include Instructional Graphics?** Yes (please make selections from pages 3-6) ■ No (skip pages 3-6 and go directly to page 7) Graphic Options - Single-Stream, FSC® 100% Cumaru Body/Door, Surface-mount Please select a background color for top-of-lid Graphic A and lid Graphic B. Also select a waste stream symbol for lid Graphic B. NOTE: All symbols are white. (A)(B)

Graphic A&B Background Color	Graphic B* Syn	nbol	
green	□ v <b>71</b>		
☐ blue	_	<u> </u>	•
□ black			

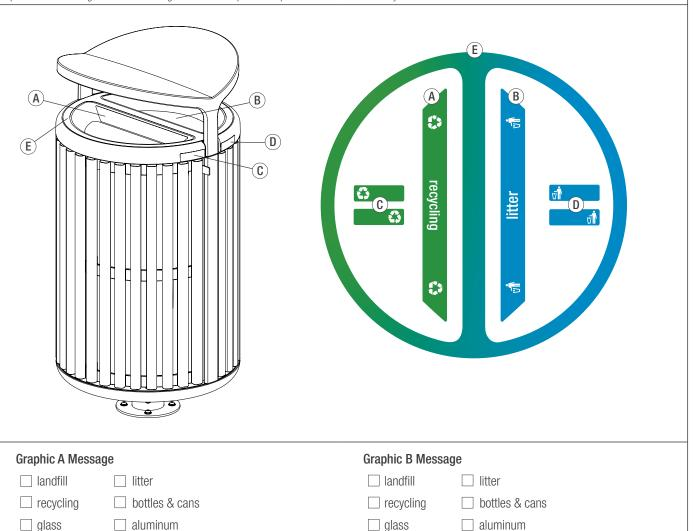
# Graphic Options - Single-Stream, Stainless Steel Body/Door, Surface-mount Please select a background color for top-of-lid Graphic A and door Graphic B. Also select a waste stream symbol for door Graphic B. NOTE: All symbols are white. B Graphic B\* Symbol **Graphic A&B Background Color** □ v † green □ blue black \*Graphics are mirrored on opposite side of receptacle.

### Graphic Options - Split-Stream, FSC 100% Cumaru Body/Door, Surface-mount

Please select a message and background color for lid Graphic A and lid Graphic C (Graphic A message = symbol + lettering; Graphic C message = symbol only).

Also select a message and background color for lid Graphic B and lid Graphic D (Graphic B message = symbol + lettering; Graphic D message = symbol only).

Graphic A/C & B/D background colors fade together to create top-of-lid Graphic E. NOTE: All letters and symbols are white.



paper

☐ green☐ blue

black

compost

**Graphics B&D Background Color\*** 

FORMS+SURFACES®

paper

green

□ blue□ black

compost

**Graphics A&C Background Color\*** 

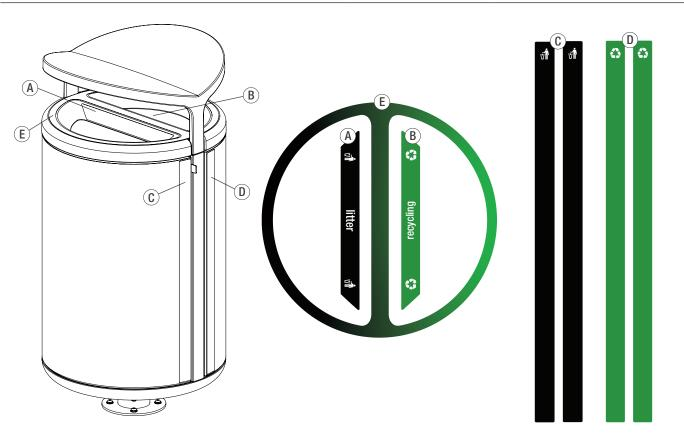
\*Color applies to corresponding half of Graphic E.

### Graphic Options - Split-Stream, Stainless Steel Body/Door, Surface-mount

Please select a message and background color for lid Graphic A and door Graphic C (Graphic A message = symbol + lettering; Graphic C message = symbol only).

Also slect a message and background color for lid Graphic B and door Graphic D (Graphic B message = symbol + lettering; Graphic D message = symbol only).

Graphic A/C & B/D background colors fade together to create top-of-lid Graphic E. NOTE: All letters and symbols are white.



Graphic A&C Message		Graphic B&D Message		
☐ landfill	□ litter	☐ landfill	□ litter	
□ recycling	☐ bottles & cans	☐ recycling	☐ bottles & cans	
glass	☐ aluminum	glass	☐ aluminum	
□ paper	☐ compost	□ paper	compost	
Graphics A&C Background Color*		Graphics B&D Ba	ckground Color*	
green		green		
☐ blue		□ blue		
☐ black		☐ black		
*Color applies to corresponding half of Graphic E. Graphics C and D are mirrored on opposite side of receptacle.				

### **TONYO**™ LITTER & RECYCLING RECEPTACLE (30-GALLON)

QUOTE/ORDER FORM

Latch Options
Please select <u>one</u> option below.
☐ Standard lift latch
☐ Limited-access latch
Mounting Options
☐ Cast-in-place
☐ Surface Mount*
☐ Add F+S stainless steel mounting hardware kit*
□ Do not include F+S mounting hardware kit
*Hardware is required for surface mount litter receptacles. Mounting kits can be purchased from F+S for an additional charge.
NOTES
<del></del>

Please send completed forms to **sales@forms-surfaces.com** or contact us at **800.451.0410** with any questions.